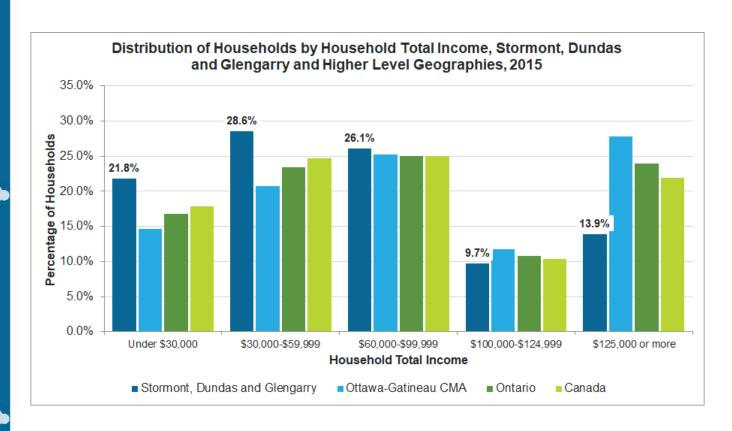


Income

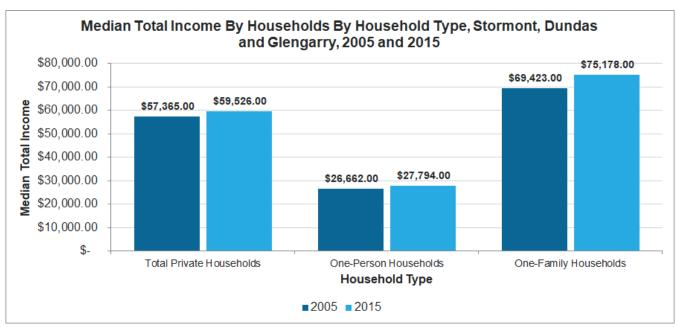
Median Income of Households

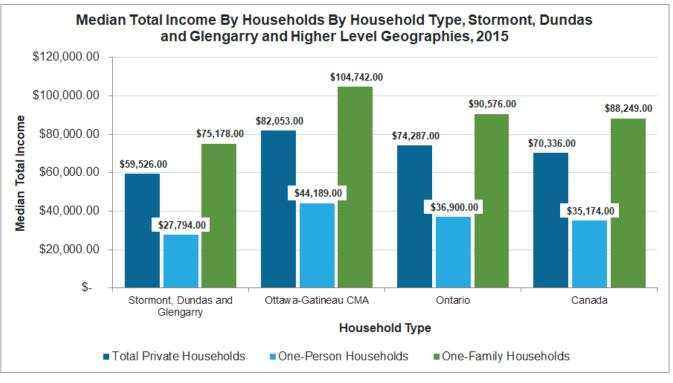
- In 2015, the median total income of households in Stormont, Dundas and Glengarry was \$59,526, a change of 3.8% from \$57,365 in 2005.
- In 2015, 28.6% of the total households in Stormont, Dundas and Glengarry had an income between \$30,000-59,999 or higher.
- In 2015, the median total income of households in Stormont, Dundas and Glengarry was lower than the Ottawa-Gatineau CMA, the province, and the nation totals.





Income



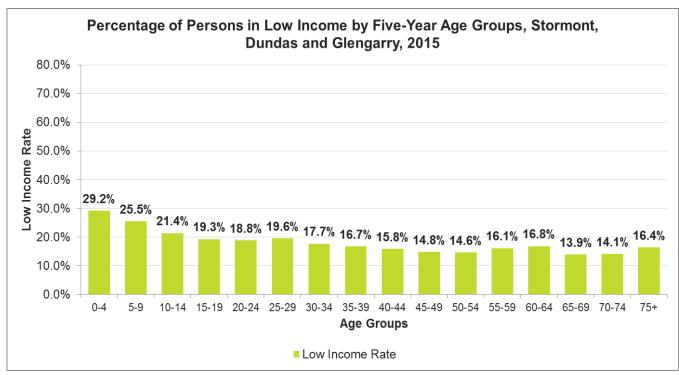




Income

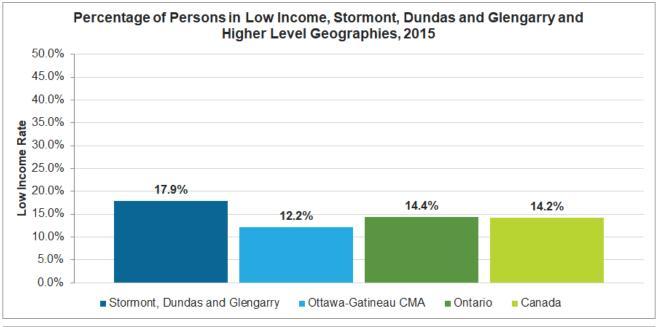
Low Income

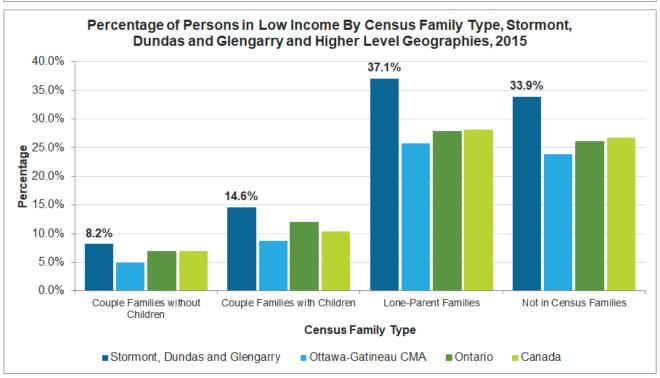
- In 2015, 19,570 persons or 17.9% were in low income, while in 2005, 15.8% of the persons in Stormont, Dundas and Glengarry lived in low income.
- 25.5% of children between the ages of 5-9 and 19.6% of youth between the ages of 25-29 had low income status in 2015.
- 14.8% of persons between 45-49 years had a low-income rate. For seniors aged 60-64, the low income incidence was 16.8%.
- Persons living in lone-parent families had a higher rate of low income at 37.1%, while those living in couple families without children had a lower rate of 8.2%.





Income



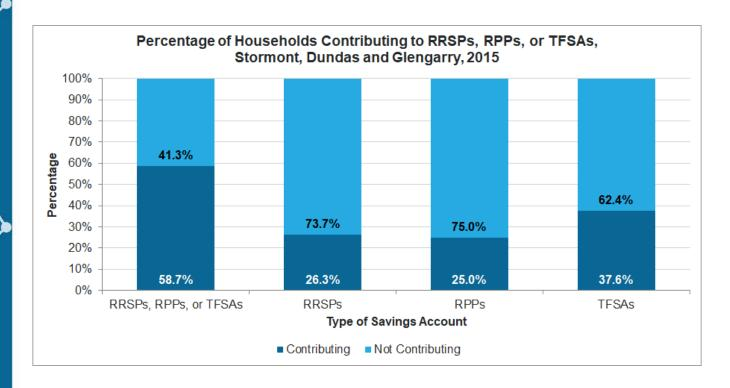




Income

Savings

In 2015, 58.7% of households in Stormont, Dundas and Glengarry contributed to Registered Retirement Savings Plans (RRSPs), Registered Pension Plans (RPPs), or Tax-free Savings Accounts (TFSAs). In Ontario, 67.2% of households contributed to an account while 65.2% of households contributed nationally.

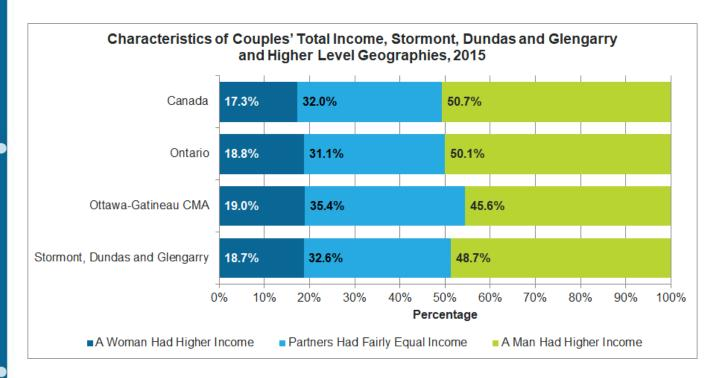




Income

Income of Couples

- In 32.6% of couples in Stormont, Dundas and Glengarry, each partner had fairly equal incomes in 2015 while men had higher income in 48.7% of couples and women had higher income in the remaining 18.7% of couples.
- For Canada overall, each partner had fairly equal incomes in 32.0% of couples with men having the higher income in 50.7% of couples and women having higher income in 17.3% of couples.
- In 2015, the median total income of couples in Stormont, Dundas and Glengarry was \$76,672.
- The median income of higher-income partners in 2015 was \$51,775 and the median income of lower-income partners was \$22,182.

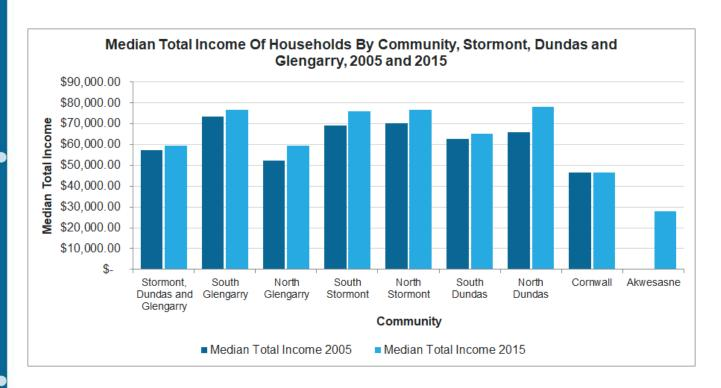




Income

Median Income of Households (Lower-Tier Communities)

- In 2015, the community with the highest median total income of households in Stormont, Dundas and Glengarry was North Dundas (\$78,192). The community with the lowest median total income of households was North Glengarry (\$59,456). Both Cornwall (\$46,564) and the Mohawk Nation at Akwesasne (\$27,794) had lower median total income of households than Stormont, Dundas and Glengarry's communities.
- The community with the largest change in median total income of households was North Dundas, increasing 18.6% from 2005 totals (\$65,925 to \$78,192). South Dundas had the smallest increase in median total income of households, increasing by 3.6% to \$65,067.

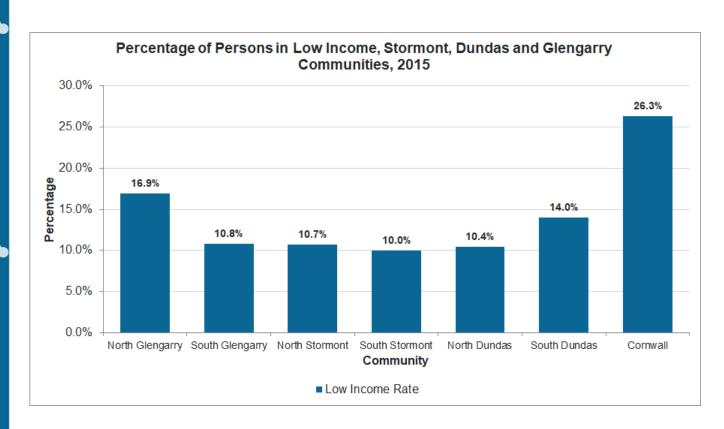




Income

Low Income (Lower-Tier Communities)

In 2015, the community with the highest percentage of persons in low income was North Glengarry (16.9%). The community with the lowest percentage of persons in low income was South Stormont (10%)





Income

Income of Couples

■ In 2015, the community with the highest share of partners having an equal income was North Stormont. The community with the highest share of women having a higher income between couples was South Glengarry. The community with the highest share of men having a higher income between couples was South Stormont. The Mohawk Nation of Akwesasne had the most equal distribution of income between couples with 45.8% of women making a higher income than their respective partners and 35.4% of men making a higher income than their respective partners.

